SISE & CTE, JABALPUR ONLINE CLASS SESSION

• Date : 20/04/2020

Coordinator : Smt. Sandhya Jain

• Class : M.Ed. 2nd Sem

Time : 01 to 01:40 PM

Subject : Research and Data Analysis

Topic : Revision of Normal Probability Curve

Description: * Application of NPC and To find out the % of cases in a

Normal Distribution within given limits.

There can be three cases under this:

A) To find the % of cases below a given score point.

B) To find the %of cases above a given score point

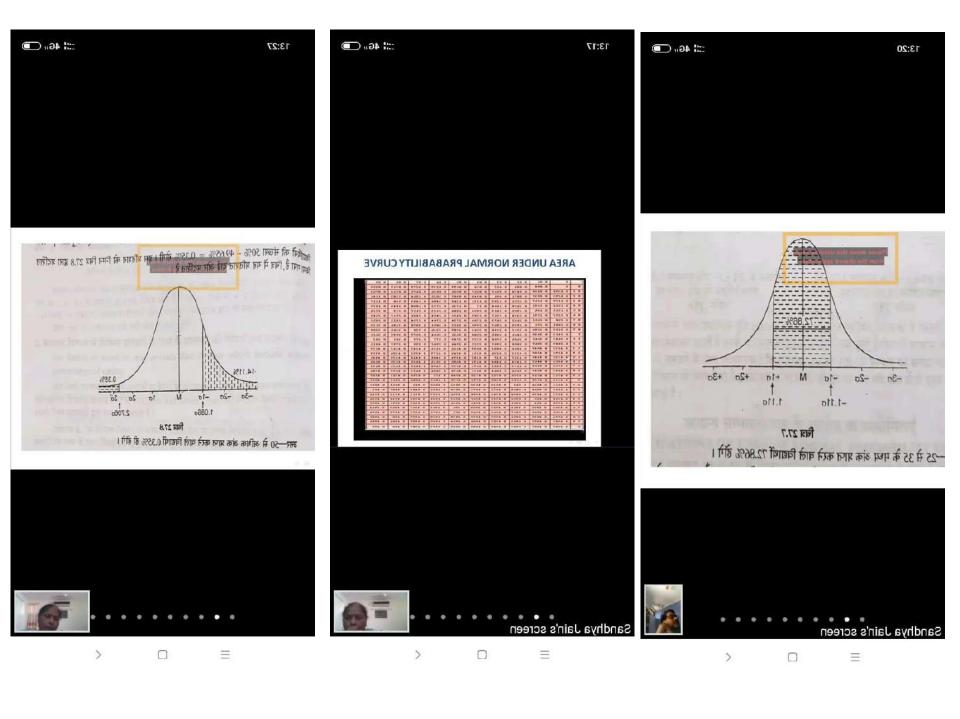
C) To find the %of cases lying between two given score points.

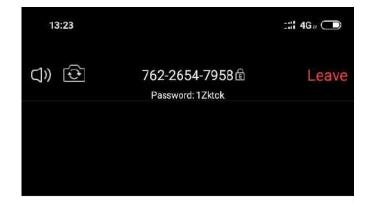
All above three types of Numerical problems were solved with

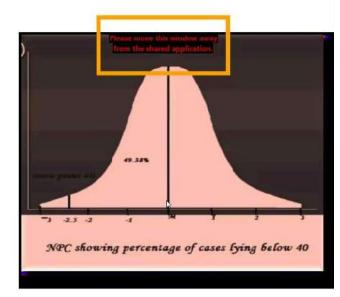
NPC diagram.

• TLM Used : Power Point Presentation

Participant : 36



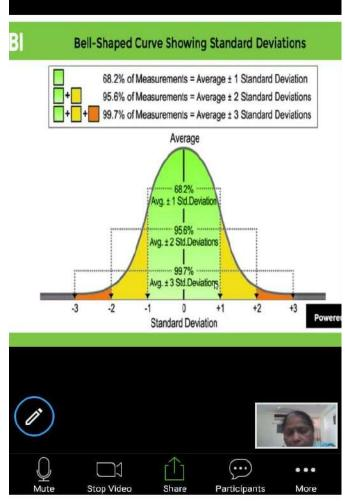






 \equiv





 \equiv

